My Isue No. 3 RESIDENCE



Painswick on Chalk White

Product Focus Eclectic Grey Case Study Features & Benefits


Conservatories Top Tips For The Traditional Conservatory



Plus
U-Values
Your Questions Answered
Colour Inspiration

- Real Instagram Homes
- Your Residence Journey

Remember | follow us, like us & tag us on social media... 🕑 🖸 f 꼦 in 🕏



RESIDENCE

Picturing your dream home or your place of sanctuary over the last 12 months has probably been of interest to us all. Our home has had to adapt to the new lifestyle, with the kitchen becoming the new office, or the living room turned classroom, as well as a playground and the social hub for the family, all whilst trying to relax spending more time in our home; light, space, security, and warmth are high on the agenda.

Beautiful and secure windows and doors can transform your home: a new garden room? An airy kitchen or just a relaxing bedroom? The choice is yours.

Whether you're changing from timber, aluminium or updating PVCu - The Residence Collection should be your choice for superior performance, beautiful aesthetics and minimal maintenance.

In this issue, we give you the low down on U-values and how they benefit you and your home. Top tips for conservatories and how they can add extra living space and functionality, as well as showcasing some of our favourite colours and case studies.

Now here is the hard part – grab a cuppa, pop your feet up and indulge yourself in inspiration

Enjoy your Residence journey!





The Residence Team





P. 6 U-Values; The Low Down













P. 18

Case Study -The Cheshire's



P. 22 Colour Focus -Painswick








P.28 Your Questions Answered-Can I Paint My Residence Windows?











Trying to decipher technical terms can be a bit daunting when starting your renovation journey. We've put together this article so you can get to grips on U-values and why they are an important factor into choosing the right windows and doors for your home.

What exactly is a U-Value?

U-values are used to measure the effectiveness of preventing heat loss form inside a building. The lower the u-value of a window or door means the slower the heat is able to transmit through it and so the better it performs as an insulator.

How would you measure that?

U-values are measured in watts per square metre, per degree Kelvin (W/m²K). For every degree of temperature difference in the air for the inside and outside of the window or door, the U-value is equivalent to how many Watts of heat are lost. For example- If the U-value is '1' for every degree of temperature difference between the inside and the outside, that will mean that one watt of heat will escape your home.

But how does this benefit me?

As the colder months and darker days draw in, the benefit of a good U-value means that less energy will be required to heat your home for longer, creating a comfortable home with low running costs.

What are the Residence Collection U-Values?

All 3 Residence Collection Systems can achieve 1.2 W/(m²K) with double glazing and our lowest is 0.74 W/m²K with triple glazing -Passivhaus standards state that U-values for windows should be below 0.8 W/(m²K).

Broadly speaking, the lower the U-Value the better insulation and therefore the less energy required to maintain a comfortable environment inside your home. Residence can easily achieve a 0.8 U-Value, suitable for Passive House standard using 44mm glass or 12 U-Value with double glazing?

Michael Hart, Technical Director, The Residence Collection





Modern Colour Palette | Inspired by A Contemporary Designer Aesthetic Paint Match: Eclectic Grey - Farrow & Ball 'Black Blue' | Silvered Oak -Little Green Paint Co ' Attic II' | No. 10 Black - 'Railings'





Vip's House This beautiful home was given a fresh, new look with Residence 7. The homeowner opted for Painswick externally, and Chalk

White matt finish internally.

The Painswick exterior really complements both the red brick work and white render, giving his home a subtle pop of colour, while the leaded glass top lights add character.

The large bay windows were finished with a smooth style plinth on each corner, creating a contemporary look flooding the rooms with plenty of natural light.

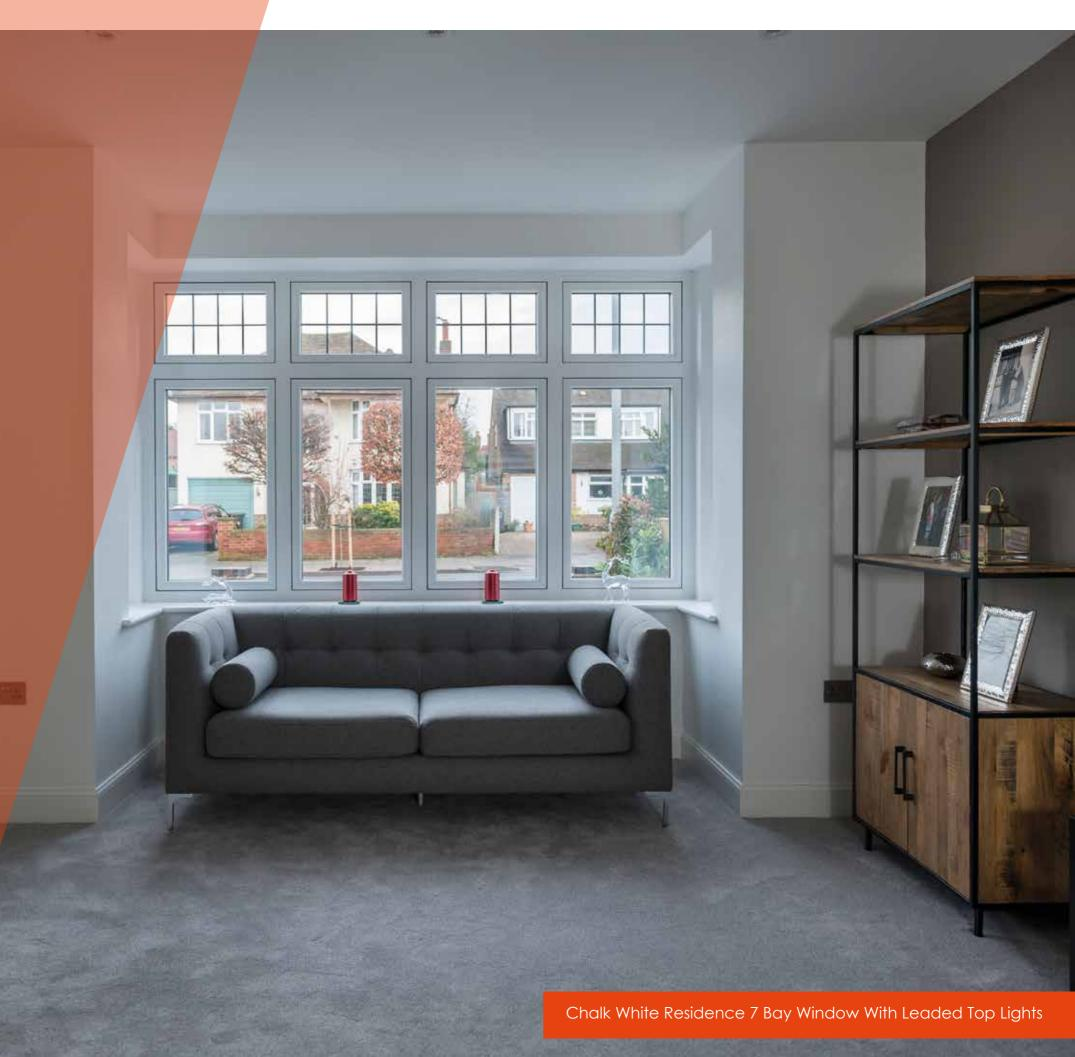
R7 in Chalk White was the ideal colour choice to match the modern interior of this home, blending in with the homeowners existing aesthetic seamlessly.

These windows were manufactured by Frametrade and installed by The Nottingham Window Company.



Head on over to the Residence Collection website and use the postcode search function to find an installer near you:

residencecollection.co.uk/ find-an-installer








You've Decided On Residence **Collection Windows & Doors...** Where Do You Go From Here?



on social media and we can share it! Tag us or use the hashtag #residencecollection





SET A DATE!

Once you've chosen your preferred installer you can arrange a date for them to come and survey your house and agree on a quote.

> ASK YOUR **INSTALLER IF** THEY ARE FENSA OR CERTASS **REGISTERED FOR** YOUR PEACE OF MIND



Your new windows and doors will be expertly fitted by your chosen installer.

SHARE YOUR JOURNEY WITH US Instagram | @residencecollection Facebook | @theresidencecollection



The Residence Collection prides itself on being the most authentic timber alternative window & door systems, iconically flush external with your tailored interior aesthetic. Designed with the discerning homeowner in mind, style with performance.

itish

14



R9 BEFORE & AFTER



A Complete Transformation

This gorgeous country stone home has been updated in Residence 9.

Keeping the same window configuration, the homeowners have maintained the traditional look of the home and added their own unique twist with a pop of exquisite colour.

Cotswold Green offers the country cottage vibe for this home, giving it a lighter, brighter feel.





Make a real colour statement. Installation by AD Glass



Outdated dark timber transformed with R9 in Cotswold Green







"When starting our Residence journey, we were recommended R² by a professional in the construction industry. Our installer arranged a factory visit for us, where we got to see first-hand the excellent manufacturing process and attention to detail. It was the perfect balance of style and performance that drew us to Residence².

Eclectic Grey really gives this home a chic, modern aesthetic



The Cheshire's

We would definitely recommend residence collection windows without hesitation! They have been a great investment for our project and represent excellent value for money."

LOOKING FOR MORE R² INSPIRATION? CHECK OUT OUR **PINTEREST BOARD**





External Colour

Internal Colour

Windows	Residence ²
Manufacturing Method	Mechanical joints on sash & frame (manufacturer: Stedek)
Configuration	Double glazed side opening casement windows
Colour	External: Eclectic Grey Internal: Eclectic Grey
Glazing Bead	28mm square



Double glazed windows – 28mm glazing achieves up to A/1.2W/m ²K

Colour match Eclectic Grey: nearest RAL 7016

It was the perfect balance of style & performance that drew us to Residence²








Painswick | Nearest RAL: 7038 | Paint Match: Farrow And Ball 'Lamp Room Grey' Named in honour of the historic wool town set in the Cotswold Hills characterised by its buildings of pale limestone, Painswick is a beautiful grey with hues of sage green.



Residence 7 In Painswick With Black Butt Hinge \clubsuit





Painswick external pops on the red brick of this lovely home



Beautiful Painswick carries on through to the internal



Giving us some proper country cottage vibes!

INST Give f #myr Want Follo don't hasht





INSTA: @musingsoflilachouse Give them a follow to see their #myresidence

Want to share your journey with us?

Follow @ResidenceCollection and don't forget to tag us or use the hashtag #residencecollection








Can I Paint My Residence Windows?

Quite simply, the answer is no, as there is no need!

It's natural to think about painting our windows as the finish has an authentic timber look. However, they are a maintenance free alternative to timber which means they will not need painting, sanding or staining, ever! Just a wipe clean with a damp cloth every now and again.

There are a wide range of colours to choose from that look just like painted timber but without the maintenance - all you need to do is wipe them with some warm water to keep them looking pristine for years to come!









LOOKING FOR **IMAGES OF ALL** OF OUR COLOUR CHOICES CHECK OUT OUR PINTEREST BOARD



PRODUCT FOCUS

The Conservatory

The traditional conservatory is an ideal way to create a beautiful living space, as well as adding extra functionality and value to your home.

Conservatories, orangeries, garden rooms, extensions - whatever you call it, a well designed and built conservatory can be used throughout the year. It's important to consider all angles and to work closely with your chosen installer to make sure all your lifestyle needs are met. Here's a few things to consider before you start your journey:

1. Design

Will your conservatory be south facing? Think about how hot or cold it may get. Do you want your roof to match your existing or with some glass to allow more light in? There's lanterns, roof lights and solid roofs to consider. What drainage solution is going to be best for you? There is a solution to suit every home and all these things need to be discussed with your installer during your survey prior to installation.

2. Primary Use

A social family might like a comfortable space to socialise with guests in, while working from home has become the new normal so a light an airy workstation will help productivity. Knowing your conservatory's main function will ensure you will make the most out of your new investment.



3. Insulation

The UK is blessed with unpredictable weather so having good quality glazing will ensure you keep the cold air out and the warm air in. It's also worth investing in some good blinds - in the summer months they'll help block out the sun to keep the space cooler and in the winter months act as valuable layer of insulation. That way you have maximum comfort all year round.

Whether you are looking for an

orangery, garden room or a traditional conservatory, The Residence Collection offer bespoke spaces designed entirely with you in mind to make the most of your living spaces indoors and out, with a truly beautiful design. Ask your installer about Residence Collection windows and doors for your project.





Corse Lawn | Nearest RAL: 7039 | Paint Match: Farrow And Ball 'London Clay' A rich, deep colour with undertones of green, brown and grey it effortlessly creates a heritage modern look or classic 19th century feel.







Start Your Journey Today

A Printed On Recycled Paper | www.residencecollection.co.uk | 01452 300912

 $R_{0} R_{2} R_{2} R_{2}$